Background of Test Program

UMATAC, as the ATP Technology developer, has concentrated testing and development efforts to obtain the highest oil yields possible in the retort zone of the ATP Processor. Assessments have also been made of the steam and gases that are produced in the preheat zone of the ATP Processor. This preheating step is a relatively short duration exposure (≈ 20 minute) of the oil shale to hot cylindrical surfaces at temperatures ranging from 400°C to 700°C.

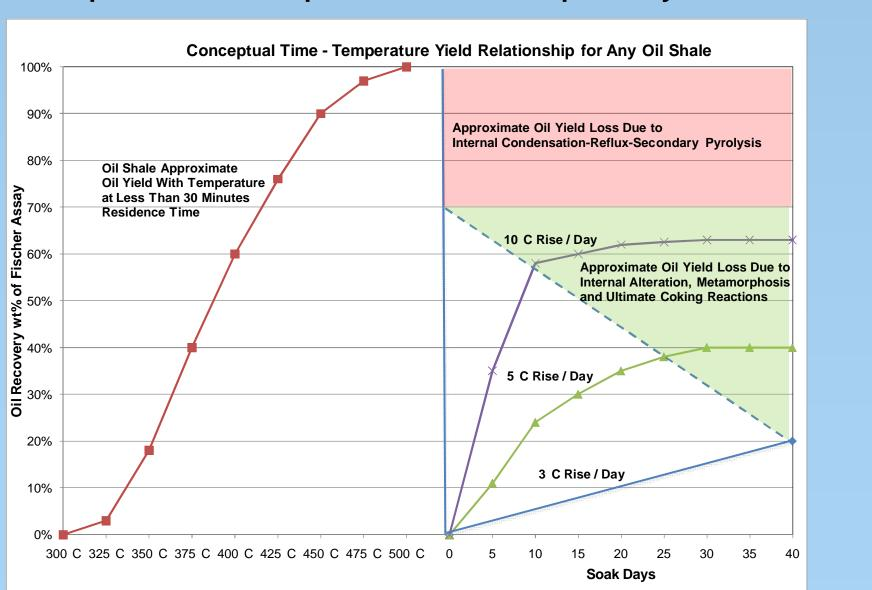
In 2009, UMATAC conducted a series of tests to study and assess the effects of longer duration exposure of oil shales to low and intermediate temperature environments. Tests were conducted in static steel cylinders, externally heated, and with both top and bottom product vapour discharge. Tests were run using nominal 25 kg crushed shale charges and the process conditions were at atmospheric pressure, temperatures between 20 to 560°C, and soak durations from 1 to 70 days.

Test Results

Indications of Oil Shale Sensitivity to Temperature and Time

- Prolonged drying of oil shale at 150°C reduces Fischer assay oil yield. • Prolonged drying of lignite coal at 150°C
- significantly reduces Fischer assay oil yield.
- Shale exposure to 200°C, as in the ATP preheat zone, results in some odorous gases.
- Shale exposure to 275°C for short periods results in condensate containing hydrocarbons.
- Certain shales have a faint bituminous smell when crushed indicating the presence of hydrocarbons.

Test Series	Apparatus Used	Vapour Discharge Orientation	Duration of Test	Temperature of Test (°C)	Sample Used
A	ATP Batch Unit	Side	Various	150, 225, 300, 350, and 400	5 Oil Shales
В	Slow Soak	Тор	50 – 70 days	150 – 560	5 Oil Shales
С	ATP Batch Unit	Side	Various	400	5 Oil Shales
D-1	Slow Soak	Bottom	1 day	20 – 560	Utah and Jordan Shales
D-2	Slow Soak	Bottom	5 – 20 days	20 – 560	Utah and Jordan Shales



Conceptual Time – Temperature Relationship for Any Shale

C₆- Gas (m³)

O (diff) (wt%)

 C_6 + Oil (kg)

Sample Age (

Crushed Top S

Moisture (wt%

Modified Fisch

 $(LTOM C_4 +)$

C₆+ Oil Specif

Modified Fisch

Ultimate Ana

(g/mL)

(kg/t 0M)

basis)

C (wt%)

H (wt%)

N (wt%)

S (wt%)

Main Feature

The Alberta Taciuk Process (ATP) Technology - Excerpts from UMATAC Technical Paper and Presentation -UMATAC Industrial Processes

UMATAC Research Program to Study the Effect of Temperature Exposure and Variable Soak Times on Oil Yield, Gas Yield, and Product Composition for Various Oil Shale Deposits

Equipment Used During Test Program

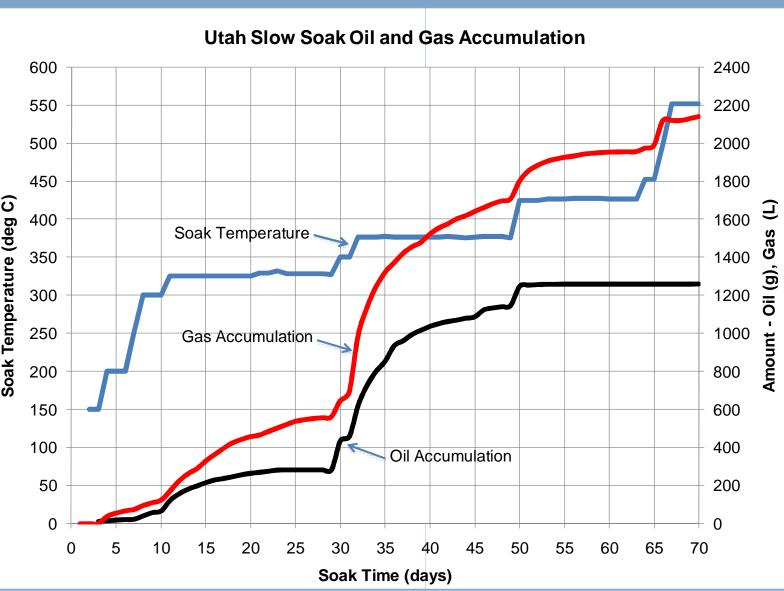


ATP Batch Test Unit

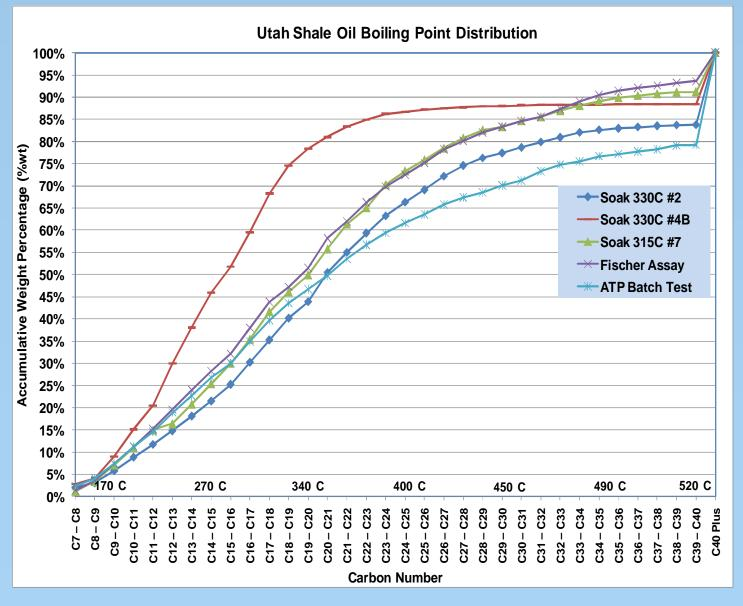


Insulated and Assembled Soak Test Units

Utah – 70 Day Soak – Oil and Gas Cumulative



Utah Shale Oil Boiling Point Distribution



m	Jordan	Utah	Fushun	Australia	Estonia
years)	11	3	5	14	8
Size (mm)	12	14	14	18	12
ю́)	3-7	2-4	3-7	25-30	10-20
her Assay	135	140	90	125	110
fic Gravity	0.95	0.94	0.89	0.90	0.94
her Assay	125	130	80	112	103
lysis (dry					
	19.60	18.90	13.60	19.24	17.14
	1.89	1.90	2.10	2.72	1.68
	0.39	0.50	0.81	0.55	0.36
	3.27	0.61	0.61	1.52	2.62
	9.85	10.9	5.76	5.27	9.75
	114	121	86	110	114
	36	33	37	32	36
	High Sulfur Oil	High Limestone	Lowest Oil Content	High Moisture	Phenolic Oil



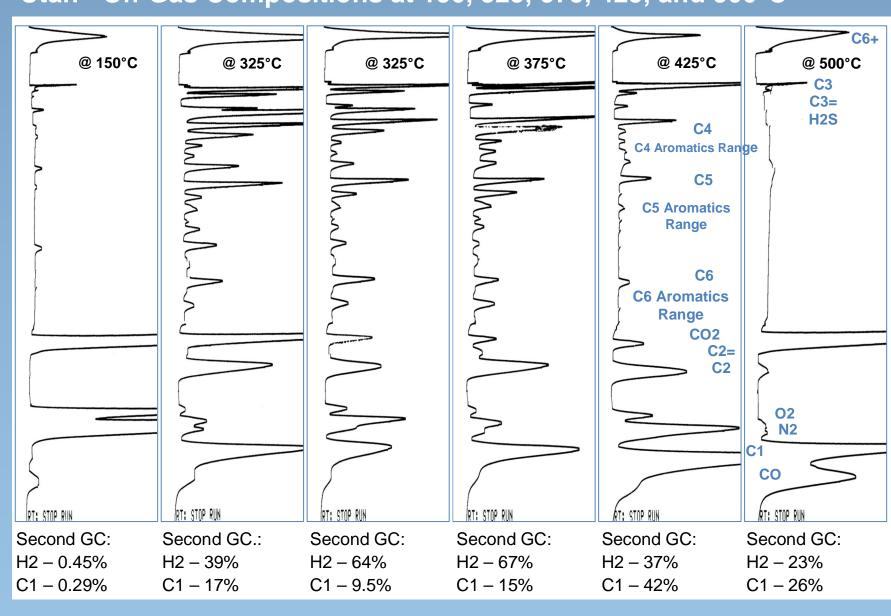


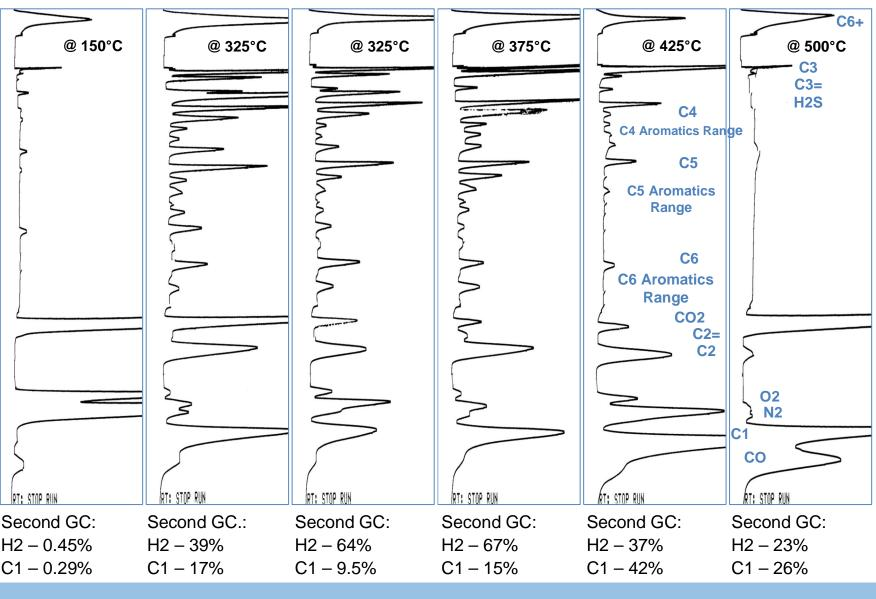
Crushed Oil Shale Sample



Gas Chromatographs No.1 Refinery Gas, No.2 Hydrogen and Methane

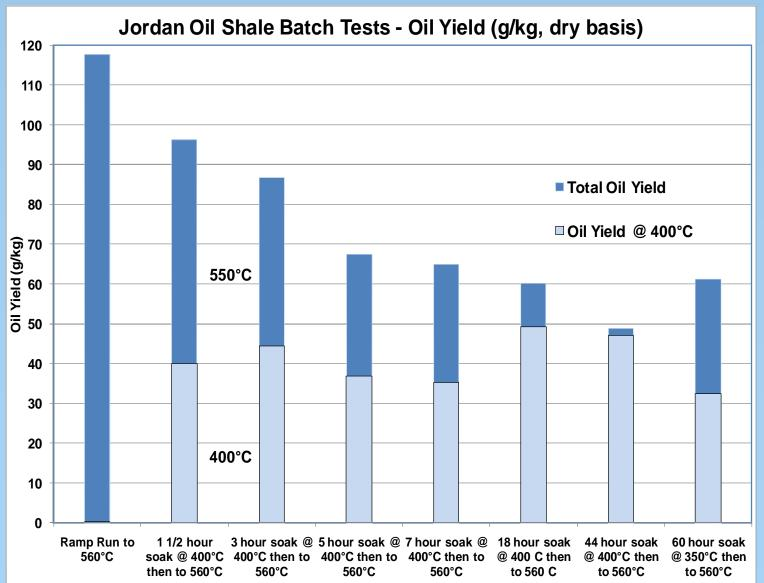
Utah – 70 Day Soak – Off Gas Compositions Utah Slow Soak C_6 +, H_2S , CO_2 , $C_1 \& H_2$ 100 80 Soak Temperature MM **8** 200 50 60 65 40 45 55





Jordan Oil Shale Yield Soak Variable Time at 400°C and Rapid Temperature Increase to 560°C

Soak Time (days)





AECOM

Tedlar Gas Bag, Pump with Gas Meter

Utah - Off Gas Compositions at 150, 325, 375, 425, and 500°C

Utah Oil Shale Yield Soak Variable Time at 400°C and Rapid Temperature Increase to 560°C

